

WHAT ARE ESSENTIAL QUALITY INDICATORS FOR MY ONLINE COURSE?

Darlene Smucny, Ph.D.
Monisha Tripathy, M.Ed.
Quality Assurance Team
Stearns Center Digital Learning





Does my online course show "quality"?

• What are the essentials for online course quality?

Let's Do a Polli

Meet Stearns Center Digital Learning Quality Assurance Team



Darlene Smucny

Assistant Director
Stearns Center
Digital Learning




Monisha Tripathy

Instructional Designer
Stearns Center
Digital Learning

Today's Mini-Workshop

Questions We Will Address

- What are Stearns Center resources for online course quality, and where to find these resources?
- What are examples of essential elements for online quality?
- What are some of <u>your</u> examples of online quality? (Breakout group discussion)
- How to contact QA Team for guidance?



Where to start? •••••••••

Online Course Quality Website

Faculty
Self-Checklist

Online Essential Elements









Online Quality Website

Stearns Center for Teaching and Learning

Online Course Quality

HOME / KNOWLEDGE CENTER / ONLINE COURSE QUALITY

The Stearns Center for Teaching and Learning at George Mason University is committed to supporting excellence in online courses and online teaching that meet and exceed research-based quality standards. The Center's Digital Learning Team has adapted standards to design a recommended inventory of quality indicators for faculty to consider when designing and teaching their online course. These guidelines provide a list of important online course design and teaching elements, reflecting online quality standards and selected

Designing Your Syllabus
General Teaching Resources
Course and Curriculum (Re)Design
Teaching with Active Learning
Teaching Multilingual Learners
Student Engagement & Classroom
Management
Knowing Mason Students

https://stearnscenter.gmu.edu/knowledgecenter/online-course-quality/



QUALITY ASSURANCE CHECKLIST AND GUIDELINES For Online Courses





JANUARY 2021

Quality Assurance Checklist & Guidelines

- Available from Stearns Center Digital Learning QA Team
- Use link on Online Quality website to submit your request

ONLINE COURSE QUALITY:

Get the most out of your course with these must-have quality elements. Check out our Quality Assurance Checklist and Guidelines for Online Courses for a complete outlinel

ORGANIZATION AND NAVIGATION

Content is key! Make it easy to find with a consistent and logical layout. Try using modules or weekly lessons



SYLLABUS

Check out our Designing Your Syllabus page to discover everything you'll need to create a complete syllabus.

0

PRESENT

vithin a course, the one between nortanti Studente want to see hat you are right there with them

- Don't be afraid to share a little bit
- Host virtual office hours.
- · Respond to student message (ideally within 24 hrs).
- provides an overview and helps to connect the dots.
- communicate, communicate!

IT ALL LIES ON **APPLICATION:**

rease engagement by focusing on real-world applications. The goal is not only for students to

provide time and opportunity for your students to ask questions and submit feedback. Focus on

nternet is full of content, resources, simulations, data sets (and more!) that are readily available. You might even think about how to incorporate your students' community or environment so they can

PROVIDE REGULAR FEEDBACK TO KEEP STUDENTS INFORMED ABOUT THEIR PROGRESS.

picture of what they are learning. By increasing the number of assessments, you also provide more

INCLUSIVITY!

your course may privilege some students while disadvantaging others.

M LEARN MORE! Visit the Stearns Center's

website to discover even more tips and resources for designing





SPEAKING OF INCLUSION



Online Essentials Infographic

 Use Online Course Quality: Essential Elements to get the most out of your course with these must-have quality elements

Organization and Navigation

Evidence of clear course structure, navigation and organization

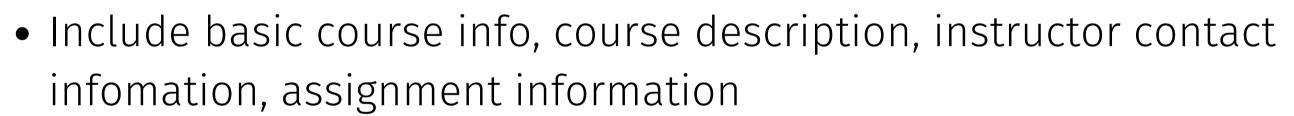
- Organized Blackboard course menu
- Getting Started information
- Orientation video
- Folders or Learning Modules
- Weekly schedule



Recommend use of Stearns Center Blackboard Template

Clear and Comprehensive Syllabus


Evidence that Syllabus is learner-centered, clear, transparent and comprehensive



- Include institutional services and policies, academic integrity policies, links to FERPA and privacy policies, student services, and technology support information
- Consult your department for any departmental syllabus requirements

** Recommend check out Stearns Center Designing Your Syllabus page **





Content, Activities & Assessments Support Learning & Engagement

Evidence of learner engagement and focus on real-world applications

- All content, activities, and assessments support the course learning outcomes
- Activities and assessments apply what students are learning to real-world problems, challenges, and situations, e.g., authentic assessments
- Assessments are varied, sequenced, and paced throughout the course

Recommend to check with Mason Subject Librarians for help finding digital content, resources, videos, images

Instructor Presence

Evidence that instructor checks on the course regularly & participates in the course per departmental standards



- Post a welcome video and introduce yourself to your students
- Host virtual office hours; be available for individual consultations
- Post weekly announcements to provide overview, reminders & to make connections
- Reach out to students who are not participating or who've fallen behind

** Recommend use of Blackboard Retention Center to identify at-risk students **

Feedback

Evidence that instructor provides regular, constructive feedback

- Feedback should be specific, transparent, timely, actionable, and frequent
- Use of various tools and strategies for effective and efficient feedback, e.g., written, audio, and video feedback
- Assign a variety of multiple, low-stakes assessments throughout your course, so that students can get feedback about their learning



**Recommend use of Blackboard rubrics to supplement instructor feedback **

Inclusivity

Evidence of an inclusive classroom environment in which all learners are welcomed, respected, and supported.

- Develop community principles, together with your class, so that students' ideas and viewpoints will be heard and respected
- Consider diversity in your content selection
- Use Universal Design for Learning Guidelines

Recommend use of inclusive language, students' names, and their preferred personal pronouns

Accessibility

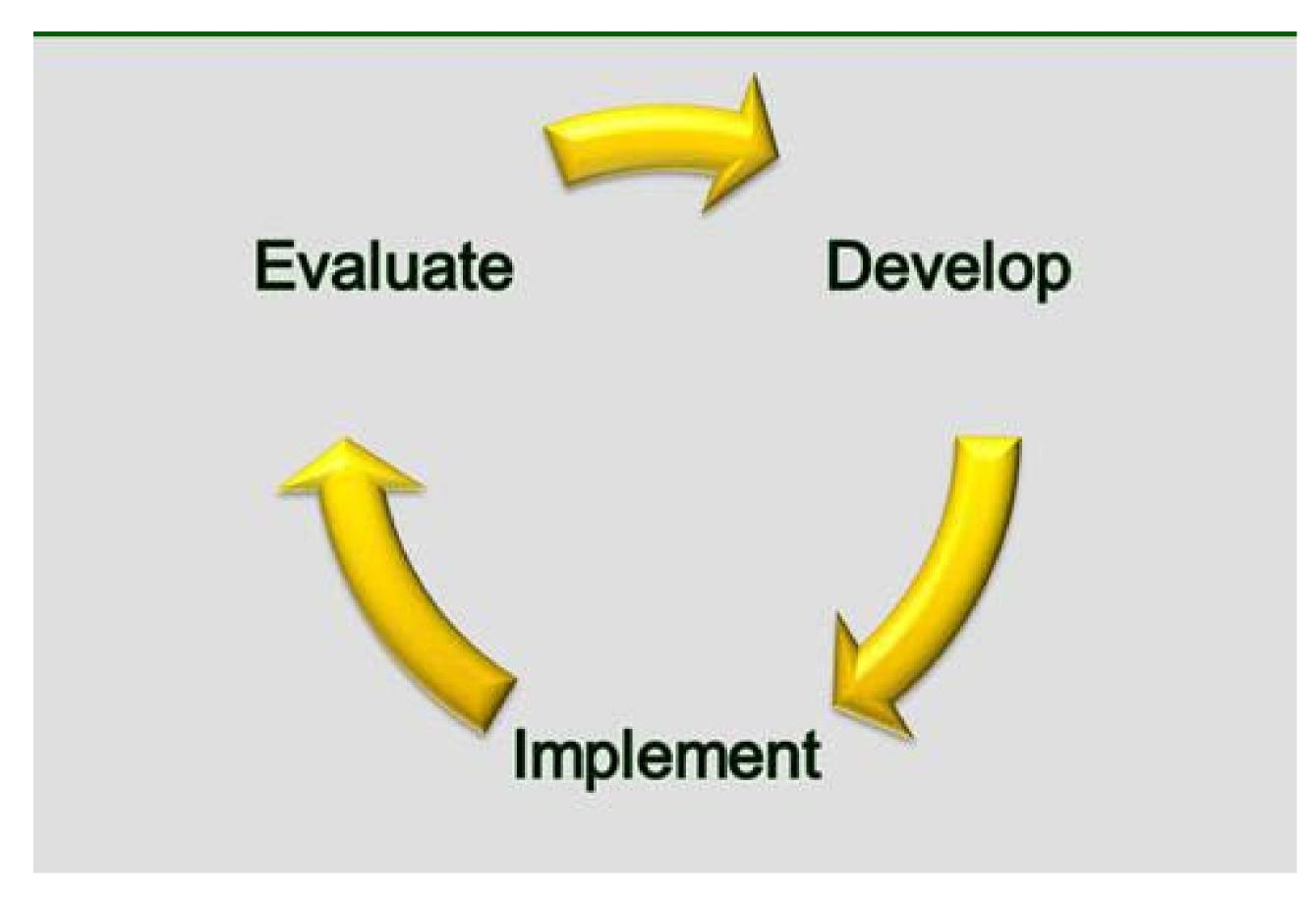
Evidence that course is accessible to all learners

- All documents, course materials, media, and tools are 508 compliant
- All videos have captions and transcripts
- Use Blackboard Ally to check on accessibility of documents and images
- Contact ATI for help with accessibility of your online course

Recommend use of Blackboard Ally to check and remediate documents and images



Cycle of Continuous Improvement





Does my online course show "quality"?

- What are YOUR practices for quality?
- What do you want to explore?

Break-Out Groups

Your Next Steps Toward Quality



Use Faculty
Self-Checklist



Request & Review QA Guidelines



Check
Essential
Infographic

