

# Enhancing teamwork in group projects by applying principles from Project Management

Jim Talman, Ph.D. Adjunct Professor George Mason University Electronics Engineer U. S. Naval Research Laboratory

### **Outline**

- My class
- Basic principles from Project Management (PM)
- Applying basic principles from PM to group projects
- Conclusions

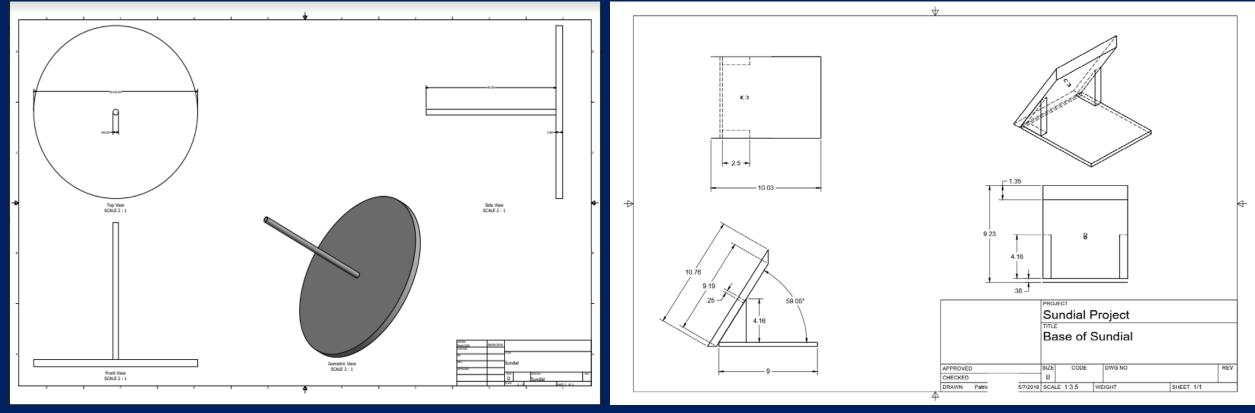


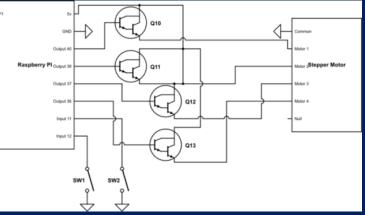
### My class

- Introduction to Engineering
- 100 students, mostly first year
- Major semester-long group project stressing teamwork – ABET requirement
- 25 groups of 4 students
- All team members get the same grade



### Example Group Project: Programmable Sundial





#### 

### Example project schedule (Gantt chart)

GROUP PROJECT	WEEK 1	WEEK 2	WEEK 3	WEEK 4	WEEK 5	WEEK 6	WEEK 7	WEEK 8
Initiation Phase								
Brainstorm								
Conceptual design								
Get parts								
Build prototype								
Test								
Background report								
Planning Phase								
Agree on concept								
Create WBS								
Create schedule								
Assign roles								
Interim report								
Execution Phase								
Get parts								
Assemble part								
CAD drawings								
Documentation control								
Interim report								
Closing Phase								
Presentation								
Final Report								
Discuss with class								

### Basic principles from Project Management

#### **₽**

### **Basic framework for Project Management (PM)**



Team 1

Team N



### Key principles

- The team is the fundamental unit.
- The team consists of a project manager and specialists.
- One of the specialists could be the project leader, especially on big projects.
- Each member of the team has at least one primary role (probably secondary role too).
- Team members must all agree to take on a particular project.



### What a project manager is NOT!

- The boss
- The owner
- The project leader

# Applying basic principles from Project Management to group projects

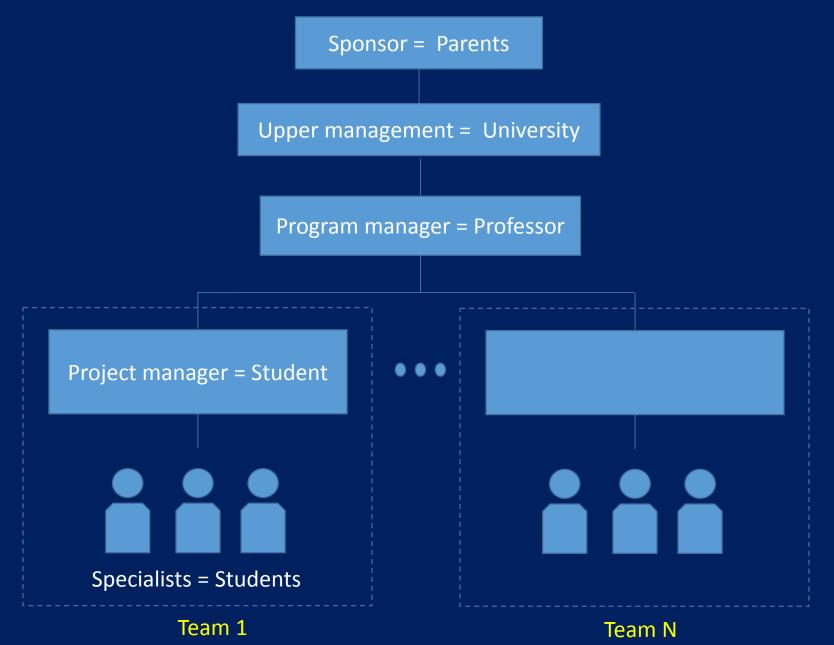


### What can go wrong with group projects

- The team is disorganized
- A team member doesn't contribute
- One person does all the work
- The team can't finish on time

#### Ē

### Application of PM to group projects



### Roles of group members in my class

Role	Responsibilities
Project manager	Managing, Planning, Presenting Leadership role, but not the only leader Interfaces with instructor
CAD leader	Leader of computer-aided design (CAD) drawing
Project engineer	Leader of design and assembly. On big projects, would be project leader.
Documentation leader	Leader of reporting interim and final results



### Project managers have got to want it!



#### Ē

### How the project manager helps

- Makes project schedule
- Makes sure resources are available
- Coordinates group meetings
- Compares progress with schedule
- Keeps instructor informed

#### Ē

### How to apply it to other fields

- Choose projects with clear-cut roles.
- Allow for team creativity in choosing the project topic.
- Explain the roles and responsibilities clearly, especially those of the project manager.
- Get volunteers for project managers, in public.

## **Example: English/History**

Describe a key influence of one author on one aspect of society in a given time period.

### Possible topics chosen by teams:

Team 1: Jane Austen, courting customs, Victorian England Team 2: Augustine, church government, Medieval Europe

### <u>Roles</u>

One student for each sub-topic. Must consider status quo before, during, and after.

Project manager coordinates timing and combines into final presentation.

### **Conclusions**

- Group work can benefit by applying some basic principles from the field of Project Management
- Groups are teams in need of a project manager.
- Empower the project manager by explaining the role clearly and asking for volunteers in public.
- All team members must agree from the outset on the project topic and on their respective roles.